Throughbeam photoelectric sensors





0 ... 15m





- Throughbeam photoelectric sensor with clearly visible red light and high performance reserve
- Fast alignment through brightVision®
- Universal option for M18 hole mounting at the front and connector side
- Easy through-hole assembly with antirotation protection for mounting nuts on the housing
- Full control through green and yellow indicator LEDs
- Robust, glass fiber reinforced plastic housing acc. to IP 67 for industrial application
- Deactivation output for testing and interlinking of the sensor
- Complementary outputs for light/dark switching











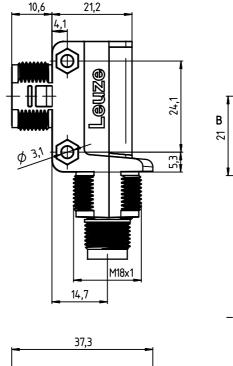


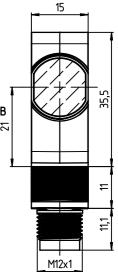
Accessories:

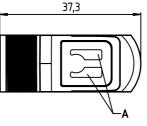
(available separately)

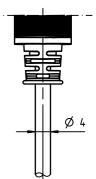
- Mounting systems (BTU 200 ..., BT 200..., BTU D18...)
- M12 connectors (KD ...)
- Ready-made cables (K-D ...)

Dimensioned drawing





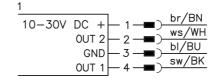


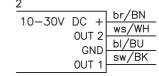


- A Indicator diodes
- B Optical axis

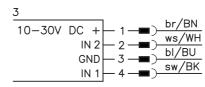
Electrical connection

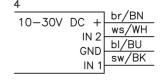
Receiver





Transmitter





Specifications

Optical data

Typ. operating range limit 1) 0 ... 15m Operating range 2

0 ... 10m LED (modulated light) Light source 620nm (visible red light) Wavelength

Timing

Switching frequency 500Hz Response time 1ms ≤ 300ms Delay before start-up

Electrical data

10 ... 30VDC ≤ 15% of U_B Operating voltage U_B 3) Residual ripple Open-circuit current ≤ 15mA

.../4P... Switching output

2 PNP transistor outputs pin 2: PNP dark switching, pin 4: PNP light switching 2 NPN transistor outputs .../2N...

pin 2: NPN dark switching, pin 4: NPN light switching 2 deactivation inputs

Switching input .../9D...

pin 2: transmitter active when not connected or with HIGH signal

pin 4: transmitter active when not connected or with LOW signal

Signal voltage high/low Output current \geq (U_B-2V)/ \leq 2V max. 100mA ⁴)

Indicators

Green LED Yellow LED ready light path free

Yellow LED, flashing light path free, no performance reserve

Mechanical data

plastic, glass fiber reinforced Housing plastic 25g with M12 connector Optics cover Weight 75g with 2m cable M12 connector, 4-pin cable 2m, 4x0.20mm² Connection type

Environmental data

-40°C ... +60°C/-40°C ... +70°C

Ambient temp. (operation/storage) Protective circuit 5) 2, 3 III VDE safety class **IP 67** Protection class

free group (in acc. with EN 62471) IEC 60947-5-2 Light source Standards applied Certifications UL 508, C22.2 No.14-13 3) 6)

1) Typ. operating range limit: max. attainable range without performance reserve

Operating range: recommended range with performance reserve

For UL applications: for use in class 2 circuits according to NEC only

Sum of the output currents for both outputs, 50 mA when ambient temperatures > 40 °C

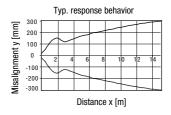
2=polarity reversal protection, 3=short circuit protection for all outputs
These proximity switches shall be used with UL Listed Cable assemblies rated 30V, 0.5A min,

in the field installation, or equivalent (categories: CYJV/CYJV7 or PVVA/PVVA7)

Tables



Diagrams





Remarks

Operate in accordance with intended use!

- ♦ This product is not a safety sensor and is not intended as personnel protection.
- The product may only be put into operation by competent persons. Solly use the product in accordance with the intended use.

L 28... - 04 2015/09


Throughbeam photoelectric sensors

Order guide

The sensors listed here are preferred types; current information at www.leuze.com.

				Designation	Part no.
Transmitter	nitter	With 4-pin M12 connector	2 deactivation inputs (pin $4 = IN1$, pin $2 = IN2$)	LS 28/9D-M12	50117928
	Transı	With cable, cable length 2m	2 deactivation inputs (pin $4 = IN1$, pin $2 = IN2$)	LS 28/9D	50117929
Receiver	iver	With 4-pin M12 connector	Pin 4: PNP light switching, pin 2: PNP dark switching Pin 4: NPN light switching, pin 2: NPN dark switching		50117930 50117932
	Rece	With cable, cable length 2m	Pin 4: PNP light switching, pin 2: PNP dark switching Pin 4: NPN light switching, pin 2: NPN dark switching		50117931 50117933

Part number code



L 28... - 04 2015/09